



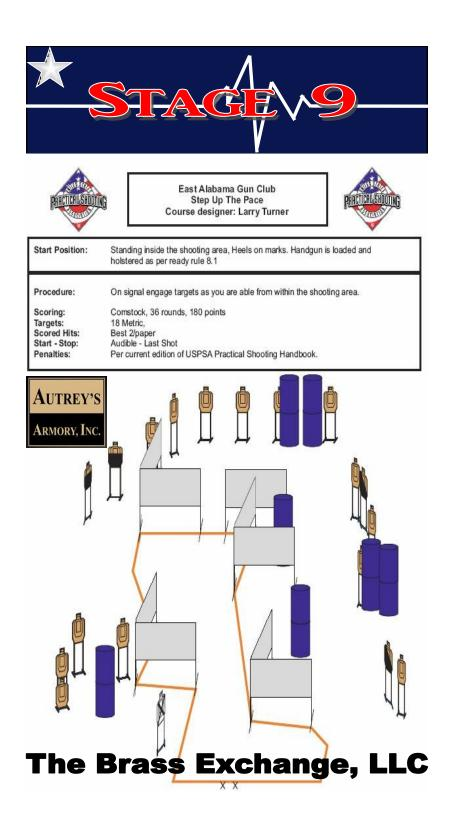
All EAGC times are Eastern Time!

Welcome to East Alabama Gun Club! Be safe, make some noise, and have fun! *For emergency, dial 911.* Range address: 200 Highway 169 South Phenix City, AL 36869 **EAGC Range Contacts:** Alan Lavender: 706.888.3140 Mark Kauder: 706.593.4804 Jason Hammett: 706.577.5065 Leigh Lavender: 706.505.4573



PARTICALSHU	Ìğ	East Alabama Gun Club The Bunker II Course designer: Team EA		PRECIDENCE
Start Position:	Stonding o	1.1.1.1. H	Strong bond	flat on barrel. Ammo can
otart rostion.		Itside the shooting area at the barrel nd, arm relaxed at side. Handgun is		
Procedure:	in weak ha On signal,	nd, arm relaxed at side. Handgun is	er (must stay in	olstered. n the box) and then
	in weak ha On signal, engage the	nd, arm relaxed at side. Handgun is place the ammo can inside the bunk targets as you are able from within t	er (must stay in	olstered. n the box) and then
Procedure: Scoring:	in weak ha On signal, engage the Comstock,	nd, arm relaxed at side. Handgun is place the ammo can inside the bunke targets as you are able from within t 34 rounds, 170 points	er (must stay in	olstered. n the box) and then
Procedure: Scoring: Targets:	in weak ha On signal, engage the	nd, arm relaxed at side. Handgun is place the ammo can inside the bunke targets as you are able from within t 34 rounds, 170 points Poppers	er (must stay in	olstered. n the box) and then
Procedure:	in weak ha On signal, engage the Comstock, 15 Metric,	nd, arm relaxed at side. Handgun is place the ammo can inside the bunk targets as you are able from within t 34 rounds, 170 points Poppers if	er (must stay in	olstered. n the box) and then







Match Director Mark Kauder, EAGC Vice President

Quartermaster/RO Alan Lavender, EAGC President/Owner

> Range Master Sam Keen

Match Planning Committee Mark Kauder Alan Lavender Leigh Lavender Jason Hammett Dustin Rademacher Tori Bunn Madison Schwandt

Statistics Alan Adamson, JC Wren

Match Staff Leigh Schwandt, Administration Joel Keagy, Registration Mandy Vaughn, Registration Glenn Miller, Photographer Robert Hardee, Grounds/Traffic Troy Thaxton, Grounds/Traffic Madison Schwandt, Concessions Joy Parramore, Concessions Michael McGahee, Concessions **Range Officers, Stage Support** Mark Ruschak Joe Kersey Chad Vaughn Ben Beavers David Torbert Will Jones Josh Weeks Clint VanHov Sonny Weeks Bill Allen Jason Weeks Eddie Hughes Comer Butler Greg Zinn Ryan Newbern Mark Golson Steve Gulley Eric Canada Joel Hull Jerry Burch Tori Bunn Allen Bunn Joe Peel Samantha Peel Dan Mitchell Tom Pardue Charles Mitchell Lindy Bailey John Taylor Adam Powers Madison Ratliff Jason Hammett Michelle Peel Beth Peel Chris Vaughan Randy Arrowood Elizabeth Keen Grant Arrowood Rodney May Betty Wilson Brian Ellington Daniel Hidalgo Woody Landry Larry Ulmer Tim Faulk Kerry Bailey Wesley Loflin Comer Butler



Thursday, March 14, 2013 Registration 16:00-18:00 EAGC Range

Friday, March 15, 2013

Registration Opens 07:00 EAGC Range Shooters' Meeting 07:45 SHARP! Very SHARP! EAGC Range Shooting Begins at 08:00 EAGC Range

Saturday, March 16, 2013

Registration Opens 07:00 EAGC Range Shooters' Meeting 07:45 SHARP! Very SHARP! EAGC Range Shooting Begins at 08:00 EAGC Range Awards begin *approximately* 17:45 EAGC Range

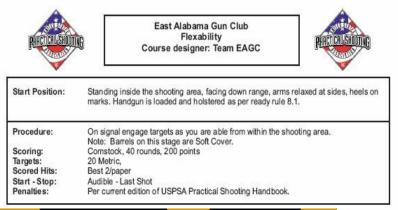
All EAGC times are Eastern Time! Friday

Stage	1	2	3	4	5	Stage	6	7	8	9	10	Chrono
8:00	1	2	3	4	5	8:00	6	7	8	9	10	11
8:50	11	1	2	3	4	8:50	5	6	7	8	9	10
9:40	10	11	1	2	3	9:40	4	5	6	7	8	9
10:30	9	10	11	1	2	10:30	3	4	5	6	7	8
11:20	8	9	10	11	1	11:20	2	3	4	5	6	7
12:10	Lunch	Lunch	Lunch	Lunch	Lunch	12:10	1	2	3	4	5	6
12:40	7	8	9	10	11	1:00	Lunch	Lunch	Lunch	Lunch	Lunch	Lunch
1:30	6	7	8	9	10	1:30	11	1	2	3	4	5
2:20	5	6	7	8	9	2:20	10	11	1	2	3	4
3:10	4	5	6	7	8	3:10	9	10	11	1	2	3
4:00	3	4	5	6	7	4:00	8	9	10	11	1	2
4:50	2	3	4	5	6	4:50	7	8	9	10	11	1

All EAGC times are Eastern Time! Saturday

Stage	1	2	3		5	Stage	6		8	9	10	Chrono
8:00	12	13	14	15	16	8:00	17	18	19	20	21	22
8:50	22	12	13	14	15	8:50	16	17	18	19	20	21
9:40	21	22	12	13	14	9:40	15	16	17	18	19	20
10:30	20	21	22	12	13	10:30	14	15	16	17	18	19
11:20	19	20	21	22	12	11:20	13	14	15	16	17	18
12:10	Lunch	Lunch	Lunch	Lunch	Lunch	12:10	12	13	14	15	16	17
12:40	18	19	20	21	22	1:00	Lunch	Lunch	Lunch	Lunch	Lunch	Lunch
1:30	17	18	19	20	21	1:30	22	12	13	14	15	16
2:20	16	17	18	19	20	2:20	21	22	12	13	14	15
3:10	15	16	17	18	19	3:10	20	21	22	12	13	14
4:00	14	15	16	17	18	4:00	19	20	21	22	12	13
4:50	13	14	15	16	17	4:50	18	19	20	21	22	12







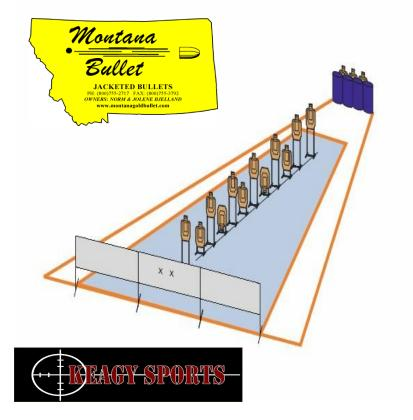




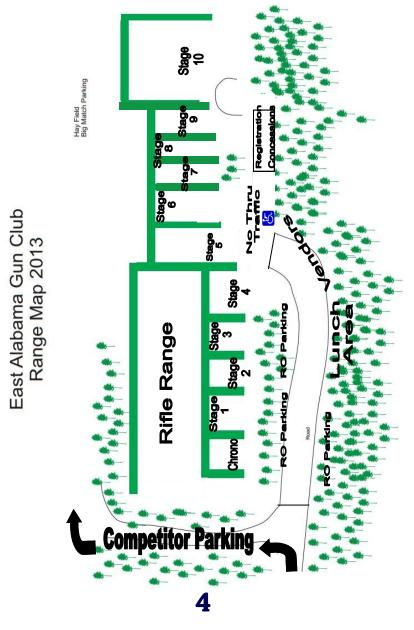
East Alabama Gun Club Gotcha Course designer: Alan Adamson



Start Position:	Standing shoulders and hips square with wall, palms flat on marks. Handgun is loaded holstered as per ready rule 8.1.1
Procedure:	On signal engage the targets from within the shooting area as you are able.
Scoring: Targets:	Comstock, 30 rounds, 150 points 15 Metric.
Scored Hits: Start - Stop:	Best 2/paper Audible - Last Shot
Penalties:	Per current edition of USPSA Practical Shooting Handbook.



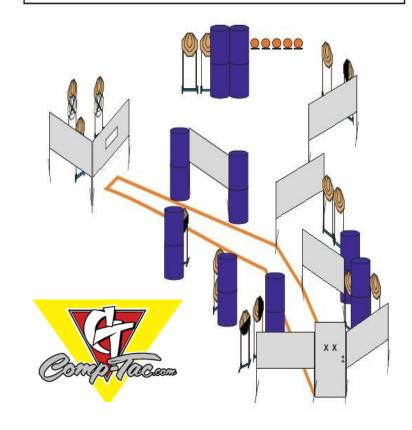








PRODUCT	East Alabama Gun Club Left Way of Thinking Course designer: Team EAGC
Start Position:	Standing outside door, door closed, Palms flat on marks. Handgun is loaded and holstered as per ready rule 8.1.
Procedure:	On signal engage targets as you are able from within the shooting area.
2004700707070707070000 200420707070000	On signal engage targets as you are able from within the shooting area. Comstock, 37 rounds, 185 points
Procedure: Scoring: Targets:	
Scoring: Targets:	Comstock, 37 rounds, 185 points
Scoring:	Comstock, 37 rounds, 185 points 16 Classic, 5 Plates,



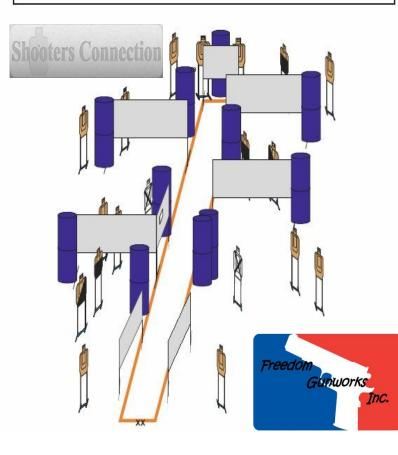




East Alabama Gun Club This and That Course designer: Team EAGC



Start Position:	Standing in shooting area, heels on marks, arms relaxed at sides. Handgun is loaded and holstered per 8.1.
Procedure:	On signal engage targets as you are able from within the shooting area.
Scoring:	Comstock, 34 rounds, 170 points
Targets:	17 Metric,
Scored Hits:	Best 2/paper
Start - Stop:	Audible - Last Shot
Penalties:	Per current edition of USPSA Practical Shooting Handbook.





Bronze Level Contributors

6

C-More www.cmore.com Zero Bullets Midway USA www.zerobullets.com www.midwayusa.com



THESE POLICIES ARE JUST AS IMPORTANT AS THE RULES. SHOOTERS ARE EXPECTED TO READ AND UNDERSTAND ALL THE CONTENTS OF THIS MATCH PUBLICATION. QUES-TIONS WILL BE ANSWERED AT THE SHOOTER'S MEETING.

COMPETITOR AGREEMENT: By competing in this event, you attest that you have read, you understand and you agree to comply with the match rules and regulations.

COLD RANGE: This match is being held on a Cold Range. Firearms will not be handled anywhere on the range except in designated safety areas or under the direct supervision of a certified staff Range Officer. Handling firearms in parking areas is deemed unsafe gun handling.

SAFETY AREA: Safety areas are located around the range to un-bag and holster or unholster and bag guns, and also for dry fire practice and gun repair, etc. No ammunition may be handled in any safe area.

RULES: The match rules are found in the USPSA Practical Shooting Handbook, Current Edition.

DRAWINGS & DIMENSION: Drawings and dimensions shown in this booklet are approximate and may change due to safety or production considerations. There may be additional no-shoots, vision barriers, or other changes. Inspect each stage carefully and listen to the squad briefing.

OBEY YOUR R.O.'S: Range Officers are here to assist you in completing a safe shooting contest. If there are indications that you are becoming unsafe, attempts will be made to warn you. If your gun handling has become unsafe, you will be stopped. When you hear **STOP!**, or a similar command, **STOP** with the gun muzzle pointing safely down range, finger outside the trigger guard, safety on, and await further instructions.

SET STEEL & PASTE TARGETS: Competitors are expected to stay together as a squad, and if requested, to paste, set steel, and help maintain efficiency on each stage.

HAZARD AREAS: Watch where you walk. For safety, some areas may be roped off.

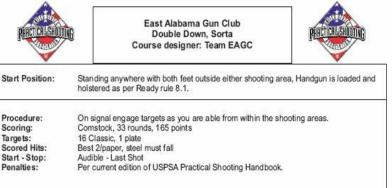
ALCOHOL: Alcohol may not be consumed anywhere on the range. Competitors violating this policy will be disqualified and asked to leave the range.

EYE & EAR PROTECTION: All competitors must wear eye and ear protection while on the line. Eye protection is required to be worn by *everyone* while on the range.

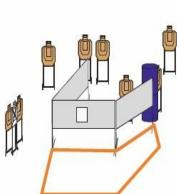
SPECTATORS: Everyone must wear eye protection while on the range and ear protection is strongly suggested. Climbing on berms is not allowed. Children must be under the *direct supervision* of a parent.

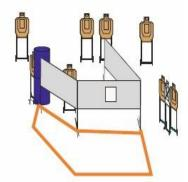
DRESS CODE: Practical shooting is a sport. No camouflage outfits (excluding active duty military), controversial slogans or other items of dubious taste are to be displayed or worn. The Match Director will be the final arbiter of dubious taste. Continued...





PI












East Alabama Gun Club Watch That Muzzle II Course designer: Team EAGC



Start Position:	Standing outside the shooting area, toes on Xs, hands relaxed at sides. Handgun is unloaded on barrel, muzzle pointing downrange.
Procedure:	On signal load handgun and engage targets as you are from within the shooting area
Scoring:	Comstock, 32 rounds, 160 points
Targets:	16 Metric
Scored Hits:	Best 2/paper
Start - Stop:	Audible - Last Shot
Penalties:	Per current edition of USPSA Practical Shooting Handbook.



...general match rules continued...

LOST BRASS: This is a lost brass match. As a matter of efficiency, all brass collected from the East Alabama Gun Club range is deposited in the designated range pails at the conclusion of the match. Brass is distributed to the range officers at the conclusion of the match in consideration of their hard work.

IMPENETRABLE: All targets, no-shoots, vision barriers, and hard cover zones are impenetrable to a full bullet diameter. Bullets holes that are partially or fully in the non-scoring border will score according to the circumstance. "Unless specifically described as 'soft cover' in the written stage briefing, all props, walls, barriers, vision screens and other obstacles are deemed to be impenetrable 'hard cover'." (9.1.6).

HANDICAPPED SHOOTERS: Competitors may request a penalty in lieu of the stated course requirements by reason of incapacity from previous injury. This must be requested prior to shooting the stage. The Range Master or the CRO only will accept any such requests and the RM will make the decision as to what penalty will apply.

BE ON TIME: Report to the stages on time, and be ready to shoot. Assist with pasting and resetting targets as necessary. Stay at the stage until all members of your squad have shot. It is OK for your squad to move ahead of schedule, but do not skip ahead of another squad.

CHRONOGRAPH: Chronograph stage will be conducted in accordance with USPSA Handgun Rules, June 2010 Edition, Appendix C-2.

VISION BARRIERS: Vision barriers, walls, and props in this match are considered to go from the ground to infinity unless specified otherwise.

Awards/Trophies:

Trophies will be awarded to Division Winner and Alabama Sectional Champion in each division, and in all divisional classifications with over 5 participants. Category Awards (Junior, Lady, etc) will be awarded in each Division with at least 5 qualifying shooters. Trophy and Cash Prizes will be awarded to the first 3 places overall in each Division with over 10 paying shooters, and to each Division Classification, dependent on participation level. Prizes donated to the match by sponsors will be distributed to competitors via blind drawing prior to the match, and presented in the shooter's welcome bag.

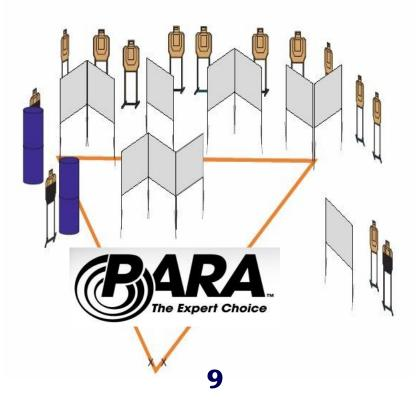
	STAGEN-
PHECOSO	East Alabama Gun Club Bermuda Triangle Course designer: Mark Ruschak
Start Position:	Standing outside the shooting area, Toes on marks. Handgun is loaded and holstered as per ready rule 8.1.
Procedure:	On signal engage targets as you are able from within the shooting area.
Scoring: Targets:	Comstock, 28 rounds, 140 points 14 Metric.

 Targets:
 14 Metric,

 Scored Hits:
 Best 2/paper

 Start - Stop:
 Audible - Last Shot

 Penalties:
 Per current edition of USPSA Practical Shooting Handbook.





PIECELISIO	East Alabama Gun Club Port Killer Course designer: Mark Ruschak
Start Position:	Standing inside the shooting area, facing downrange, heels anywhere on the rear fault line. Handgun is loaded and holstered as per ready rule 8.1
Procedure:	On signal engage targets as you are able from within the shooting area.
	On signal engage targets as you are able from within the shooting area. Comstock, 32 rounds, 160 points
Scoring: Targets:	Comstock, 32 rounds, 160 points 16 Metric,
Scoring: Targets: Scored Hits:	Comstock, 32 rounds, 160 points 16 Metric, Best 2/paper
Scoring: Targets:	Comstock, 32 rounds, 160 points 16 Metric,

